Removal of (doffing) personal protective equipment (PPE)



PPE should be removed in an order that mini the potential for cross contamination.

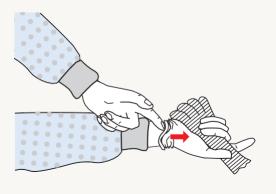
The order of removal of PPE is as follows:

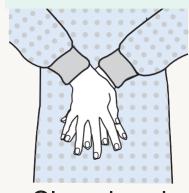
1

Gloves -

the outsides of the gloves are contaminated







Clean hands with alcohol sanitizer

2

Gown -

the front of the gown and sleeves will be contaminated



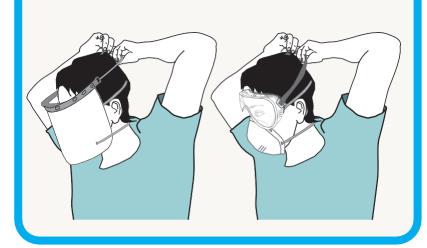




3

Eye protection-

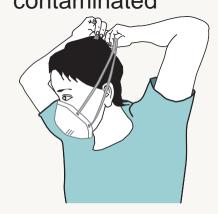
the outside will be contaminated



4

Mask -

clean hands with alcohol hand rub. Do not touch the front of the mask as it will be contaminated



Wash hands with soap and water

DISCLAIMER: The information in this document is for educational and informative purposes only, does not constitute legal or professional advice, and is not guaranteed to be accurate, complete or up-to-date. Community Living Toronto makes no representations or recommendations as to the accuracy of the information and you should not rely on this document without seeking professional advice. Use of and reliance on any information in this document is at your own risk.